

Modification Log

.This section is used to record all the time when data of page/module is changed.

Modification Log Query Form

Click on Log Modification Log This form will be displayed as below:

Screenshot: Modification Log Query Form

On this page:

- [Modification Log Query Form](#)
- [Modification Log Result Form](#)

Modification Log

Period:

Custom

Time(From):

Enter Date and Time

Time(To):

Enter Date and Time

Target

Enter Target

Type

All

Query









Modification Log Query Form

Field Name	Description
Period	Select the period time when the modification event happened. It can be: <ul style="list-style-type: none">▪ Custom: The User has to select start time and end time▪ Current Date▪ Current Week▪ Current Month
Target	Query by the value after changing.
Type	Query by type of modification: <ul style="list-style-type: none">▪ Creation▪ Deletion▪ Modification

Modification Log Result Form





Filling in criteria then click on the Query button, the result form will be displayed as below:

Screenshot: Modification Log Result Form

Modified By	Modified On	Object	Name	Action	Rollback
admin	2018-06-29 11:09:21		GlobalFailover	update	 
admin	2018-06-29 11:09:20		GlobalFailover	update	 
admin	2018-06-29 11:09:20		GlobalFailover	update	 
admin	2018-06-29 11:09:20		GlobalFailover	update	 

Modification Log Result Form

Field	Description
Time	The date/time when the modification happened.
Module	The module where the modification happened.
Operator	The user who do the modify record.
Target	The changed data.
Action	The type of action: modification or creation or deletion.
Rollback	Rollback data to initial.

Button	Description
	Is used to rollback data to initial.
	Is used to view the change.
Page row: 10 ▼	Is used to set the total of records per a page.
Show/Hide Columns ▼	Is used to select the column which will be shown/hidden.
 1 2 3 	Is used to go to next, previous page. It is also used to go to the specific page by clicking on the number of page.

Related pages

- [Getting started](#)
- [Introduction](#)

Popular Topics

- [documentation-space-sample](#)
- [featured](#)

Recently Updated Pages

[API Documentation](#)
Jan 29, 2020 • created by [Titus B](#)

[Carrier Template](#)
Oct 05, 2019 • updated by Anonymous • [view change](#)

[Carrier Template](#)
Oct 05, 2019 • updated by Anonymous • [view change](#)

[Commission Report](#)
Oct 05, 2019 • updated by Anonymous • [view change](#)

[Commission Report](#)

